

DETAILS SEEDING



Ergonomic panel for an easy control of all machine's functions.



Colour touch-screen panel with intuitive graphic, easy to use for the operator.

INCLUDED ON:


ALL SEEDING LINES




Tray denester with 2 movements, adjustable with one single crank.

INCLUDED ON:

ALL SEEDING LINES




The adjustment of the tray's height, width and soil density is made with functional cranks.



Driven dibbler with cleaning brush.

INCLUDED ON: ALL SEEDING LINES



Excellent seeds' singularization thanks to the **double nozzles in** the blowing bar.



INCLUDED ON:

SIGMA80, ALFA65, BETA65/65C, LAMBDA65/65C, YPSILON65/65C

Easy and fast adjustment of seeding system's height and dibbler's depth, thanks to comfortable cranks.

INCLUDED ON:

SIGMA80, ALFA65, BETA65/65C, YPSILON65/65C, KAPPA65C



Electric adjustment of the drums' height with touch-screen.

INCLUDED ON:

LAMBDA65/65C

INCLUDED ON: ALL SEEDING LINES




Adjustable speed hammers: the vibration produced optimises the positioning of the seed in the centre of the hole.

INCLUDED ON: SIGMA80, ALFA65, BFTA65/65C

INCLUDED ON:

SIGMA80, ALFA65, BETA65/65C, LAMBDA65/65C, YPSILON65/65C



Oscillating seed holding plate to distribute the seeds **uniformly** all over the working width. It enables to work also with a small quantity of seed.

INCLUDED ON:

SIGMA80, ALFA65, BETA65/65C, LAMBDA65/65C, YPSILON65/65C



Thanks to the modularity of the design, our seeding lines and seeders share common parts. The following pictures show some of the **most significant details**.



Stacking unit: easy and functional balance stacker.

INCLUDED ON: ALL SEEDING LINES



Seeding plate on **sliding guides** for a **fast change**.



INCLUDED ON SEMBLOCK

Covering unit for vermiulite: it allows to obtain an uniform surfaces, even using materials with non-homogeneous granulometry.





Watering unit with drilled bars

thanks to the drilling precision,

modules: uniform watering

made with CNC machines.

INCLUDED ON:

Strong manufacturing and lasting materials: the parts in contact with soil and water are in stainless steel or are hot-dip galvanised, to avoid corrosion over time.

INCLUDED ON:

ALL SEEDING LINES



High-power vacuum pump: enables to use the same drum to sowing varieties of seeds of different weight.

INCLUDED ON:



Fast and easy changing of the drum without any tool.

INCLUDED ON:

SIGMA80, ALFA65, BETA65/65C, LAMBDA65/65C, YPSILON65/65C



Quick self-centring guide adjustment system, to quickly adapt the guides to the width of the trays in use.

INCLUDED ON:

SIGMA80, ALFA65, BETA65, LAMBDA65, YPSILON65

SIGMA80, ALFA65, BETA65/65C, LAMBDA65/65C, YPSILON65/65C



Engineering solutions aimed to reduce and simplify the maintenance.